

Series DS2

Cat No DS2 - 02 - 08

COMPACT VALVE - NPT 1/4 (G1/4)

Features

- Suitable for manifold mounting
- ☐ Mounting provision for individual unit
- Compact size
- Manual override
- ☐ Wide range of manifolds available
- Wide range of coil voltages



Important

To prevent malfunctioning of the valve while operating the manual override (or) while operating the solenoid coil, ensure to have a minimum air supply of 42 scfm (1200 lpm) to the valve through a tube of minimum \emptyset 0.31 (\emptyset 8) outer diameter (with minimum \emptyset 0.22 (\emptyset 5.5) internal diameter)

Technical Specification

Model DS2				
Туре	3/2 5/2 & 5/3			
Design	Spool type			
Port Size	Inlet, Outlet, Exhaust - NPT 1/4 (G1/4), External pilot - NPT 1/8 (G1/8)	Inlet, Outlet - NPT 1/4 (G1/4), Exhaust, External pilot - NPT 1/8 (G1/8)		
Medium	Compressed air,	filtered, lubricated		
Working Pressure range in psi (bar)	30 - 145	(2 - 10)		
External pilot pressure (ER model) in psi (bar)	30 - 60	(2 - 4)		
Recommended oil for lubrication	ISO VG32 (Servo system 32)			
Ambient / Medium temperature	41° - 140° F (5° - 60° C)			
Flow rate in scfm (NI/min) [@]	42 (1200)			
Materials of construction	Aluminium, Nitrile, Bra	ass, Acetal, PBT, Zinc		
Electrical				
Coil width in Inch (mm)	0.87	(22)		
Voltage (V) ± 10%	AC (50 Hz) - 24, 48, 110, 220			
voltage (v) ± 10%	DC - 12, 24, 48, 110			
Power consumption	AC - 6 VA,	DC - 5 W		
Duty cycle	Continuous			
Class of insulation	Class F			
Type of coil protection	IP65			

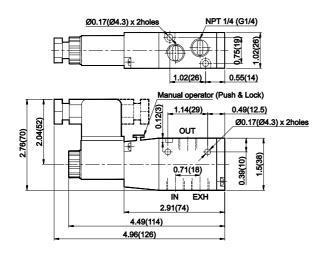
[@] Supply pressure 87 psi (6 bar), Pressure drop Δp = 14.5 psi (1bar)



Series DS2

Cat No DS2 - 02 - 08

3 / 2 Single Solenoid pilot operated valve with spring return

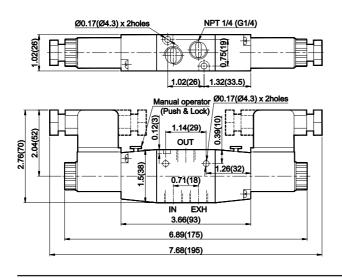




1 - Inlet, 2 - Outlet, 3 - Exhaust

Ordering NP		DS235SR91	DS245SR91
No*	G	(DS235SR61)	(DS245SR61)
Туре		Normally open	Normally closed
Symbol		2 13	2 13

3 / 2 Double solenoid pilot operated valve

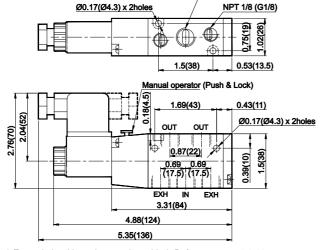




1 - Inlet, 2 - Outlet, 3 - Exhaust

O acing	NPT	DS235SS91	DS245SS91
No*	G	(DS235SS61)	(DS245SS61)
Туре		Normally open	Normally closed
Symbol		ZÞ. 13	2 13

5 / 2 Single solenoid pilot operated valve with spring return NPT 1/4 (G1/4)



^{*} For ordering No, voltage to be added. Refer page no. 2.3.18 Note: All the dimensions are in Inch (mm)



1 - Inlet	2 4 - Outlet	3.5 - Exhaust

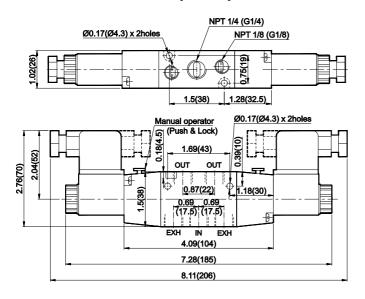
Ordering	NPT	DS255SR91
No*	G	(DS255SR61)
Symbo	ol	513



Series DS2

Cat No DS2 - 02 - 08

5 / 2 Double solenoid pilot operated valve

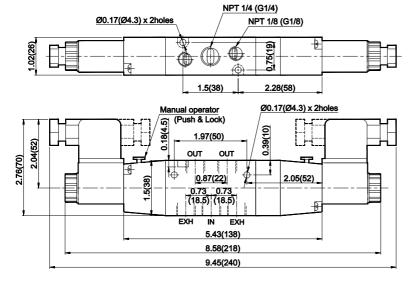




1 - Inlet, 2,4 - Outlet, 3,5 - Exhaust

Ordering	NPT	DS255SS91
No*	G	(DS255SS61)
Symbol		4 2 513

5 / 3 Double solenoid pilot operated valve with spring centered





1 - Inlet, 2,4 - Outlet, 3,5 - Exhaust

Ordering	NPT	DS265SC91	DS275SC91	DS285SC91
No*	G	(DS265SC61)	(DS275SC61)	(DS285SC61)
Туре		Blocked	Exhausted	Energised
Symbol		4 2 2 1 1 1 1 1 1 1 1 1 1 1 1 1 1 1 1 1 1	4 2 ZZE 1 1 1 1 2 2 2 2 2 2 2 2 2 2 2 2 2 2 2	4 2 513

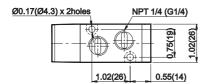
^{*} For ordering No, voltage to be added. Refer page no. 2.3.18 Note: All the dimensions are in Inch (mm)

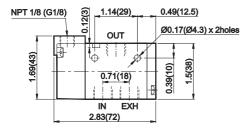


Series DS2

Cat No DS2 - 02 - 08

3 / 2 Single External pilot operated valve with spring return

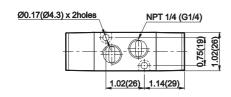


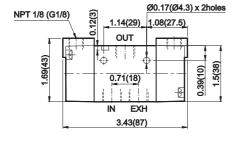




Symbol		14	1-12-1-1-1-1-1-1-1-1-1-1-1-1-1-1-1-1-1-	14 E	
Туре		No	rmally open	Normally closed	
No	G	(DS235ER61)		(DS245ER61)	
	Ordering NPT		S235ER91	DS245ER91	
1 - Inlet,	2 - (Outlet,	3 - Exhaust	14 - External pilot	

3 / 2 Double External pilot operated valve

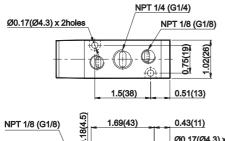


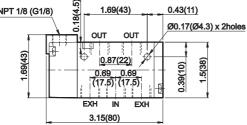




	1 - Inlet,	2 - 0	utlet,	3 - Exhaust	14	I,12 - External pilot	
	Ordering	NPT		S235EE91		DS245EE91	
	No	G	(C	(DS235EE61)		(DS245EE61)	
	Type Symbol		Normally open			Normally closed	
			14	2 13		14 E 12	

5 / 2 Single External pilot operated valve with spring return







1 - Inlet, 2,4 - Outlet,

3,5 - Exhaust,		14,12 - External pilot
Ordering	NPT	DS255ER91
No	G	(DS255ER61)
Symbol		14 2 W 513

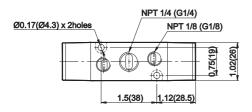
Note: All the dimensions are in Inch (mm)



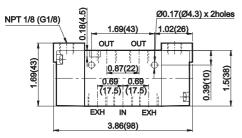
Series DS2

Cat No DS2 - 02 - 08

5 / 2 Double External pilot operated valve



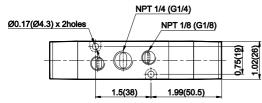


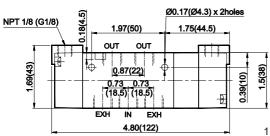


1 - Inlet, 2,4 - Outlet, 3,5 - Exhaust, 14,12 - External pilot

Ordering	NPT	DS255EE91
No	G	(DS255EE61)
Symbol		4 2 14 2 3-12 513

5 / 3 Double External pilot operated valve with spring centered







3,5 - Exhaust, 14,12 - External pilot 1 - Inlet, 2,4 - Outlet,

Ordering	NPT	DS265EC91	DS275EC91	DS285EC91
No	G	(DS265EC61)	(DS275EC61)	(DS285EC61)
Туре		Blocked	Exhausted	Energised
Symbol		14 2 14 2 12 14 2 12 513	14 2 12 513	14 2 12 14 2 12 513

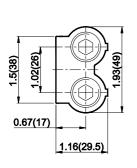


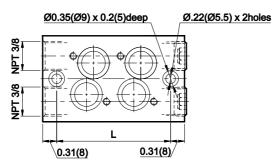
Series DS2

Cat No DS2 - 02 - 08

MANIFOLDS FOR COMPACT VALVE

Manifold - Type M051 (for 3/2 valves)

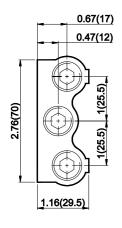


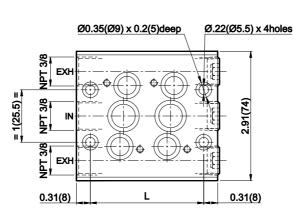




For mounting		L	Ordering No
2 valves	Inch (mm)	2.56 (65)	M0511202
4 valves	Inch (mm)	4.69 (119)	M0511204
6 valves	Inch (mm)	6.81 (173)	M0511206
8 valves	Inch (mm)	8.94 (227)	M0511208

Manifold - Type M003 (for 5/2, 5/3 valves)







For mounting		L	Ordering No
2 valves	Inch (mm)	2.56 (65)	M0031202
4 valves	Inch (mm)	4.69 (119)	M0031204
6 valves	Inch (mm)	6.81 (173)	M0031206
8 valves	Inch (mm)	8.94 (227)	M0031208

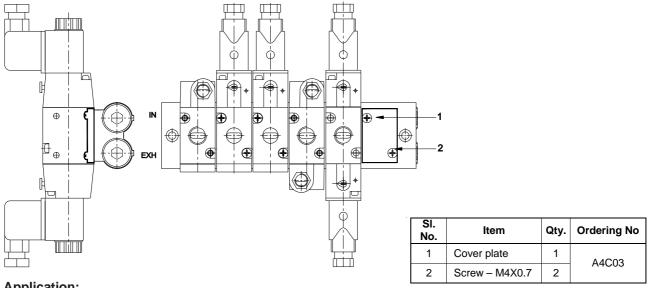


Series DS2

Cat No DS2 - 02 - 08

ACCESSORIES FOR COMPACT VALVE

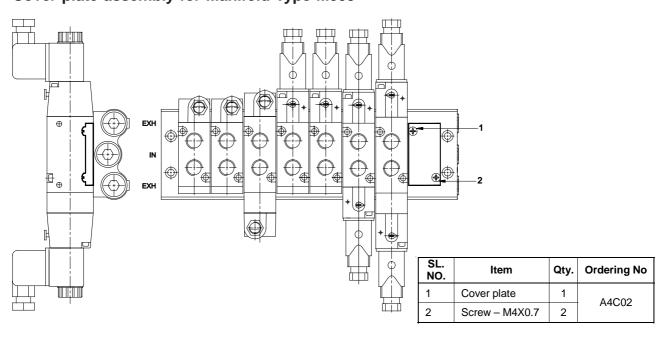
Cover plate assembly for Manifold Type M051



Application:

The cover plate assembly can be used to plug the unutilised position in a manifold. For eg., if it is required to mount only 5 valves on manifold no. M0511206, the sixth position can be plugged and made dummy using a cover plate assembly. (refer picture above)

Cover plate assembly for Manifold Type M003



Application:

The cover plate assembly can be used to plug the unutilised position in a manifold. For eg., if it is required to mount only 7 valves on manifold no. M0031208, the eighth position can be plugged and made dummy using a cover plate assembly. (refer picture above)



Series DS2

Cat No DS2 - 02 - 08

How to order

1. Solenoid valve + " Connectors without LED "

While ordering Solenoid operated valves, please mention the suffix given below along with the model number to indicate the required voltage

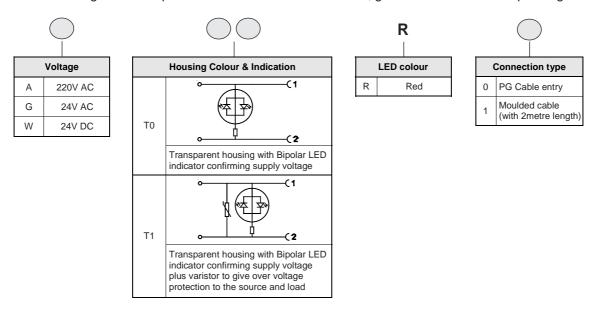
Α	220V AC	Q	110V D C
В	110V AC	S	48V D C
D	48V AC	W	24V D C
G	24V AC	R	12V D C

Example

- a. The ordering no. for 3/2 NC Single solenoid valve, 24V D.C coil with PG cable is DS245SR91-W
- b. The ordering no. for 3/2 NC Single solenoid valve, 24V D.C coil with Moulded cable is DS245SR91-W1

2. Solenoid valve + "Connectors with LED"

While ordering Solenoid operated valves with LED connectors, given below in the corresponding tables.



Example

The Ordering no for 3/2 NC Single solenoid valve (NPT 1/4), 24V DC, connectors with LED of Transparent colour housing with Bipolar LED and varistor, Red colour LED with moulded cable: **DS245SR91-WT1R1**

Coil spare ordering no.

Coil (without socket)	Orderi	Ordering no.	
Voltage	AC	DC	
220	AC23A	- NA -	
110	AC23B	DC24Q	
48	AC23D	DC24S	
24	AC23G	DC24W	
12	- NA -	DC24R	